## Artists' Books 2021 Digital Zine Swap






Lazarus Acres Harry Andrews Fergus Arundel Charlotte Brown Ashtyn Burnside Mikayla Cairney Ali Choudhry Athena Day Zhuofan Dong George Jefford

Xinzhi Li Christine Murray Christine Nguyen Kat Parker Indiana Petkovic Kathryn Ruddick Cameron Aleksandor Sharrock Zina Sofer Pam Swanborough Hongjia Wen Lala Zarei

Harry Andrews

Best in Show



Fluffy dog



Fat Dog








Dead Dog

Cyber Dog



1. Print double sided with shortest edge selected on basic 100gsm A4 printer paper 2. Cut 5.5 cm from the centre of the images along the longest side of the paper



- 3. Cut another piece of plain paper the same way, it should be 11cm wide
- 4. Using a bone folder fold the pages in half individually so they look like this



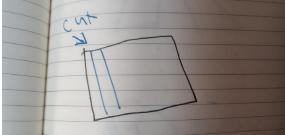
- Using an awl and something to hold the paper create three holed two 2.5cm from each edge and one dead centre in a folded scrap piece of paper (this will be your template)
- 6. Line the template up with the pages of the book one by one and use the template to create holes in it
- 7. Once all the holes are made use white waxed thread and a needle to bind the book
- The bind is a 3 hole pamphlet stich, go in through the centre hole, out through the top, in through the bottom and the back out through the centre.



 To create the cover use a metal tin or other round object then cut around it using a Stanley knife.



11. Use a guillotine or scissors to cut two length of paper







13. Place the pieces of paper together as so and then sticky tape them down.



14. On the front of the medal draw #1.



15. Fold sticky tape and place on the back of the ribbon and stick to the cover

RMIT School of Art Printmaking Artists' Books

Louise Jennison (Lecturer) Jazmina Cininas (Course Co-ordinator)